Cytoskeletal Actin Recombinant Monoclonal Antibody [BLR057F]



Rabbit Recombinant Monoclonal

A700-057-1

Lot No.

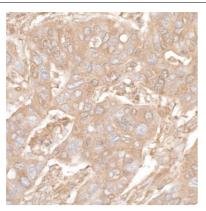
PurifiedProtein IDNP_001092.1Catalog No.A700-057GeneID60

APPLICATIONS	WB, IHC, ICC	
SPECIES REACTIVITY	Human, Mouse	
AMOUNT	100 µl (50+ tests)	
CONCENTRATION	10 μg/ml	
STORAGE/SHELF LIFE	2 - 8° C / 1 year from date of receipt	
PHYSICAL STATE	Liquid	
BUFFER	Borate Buffered Saline (BBS) pH 8.2 with 0.1% BSA and 0.09% Sodium Azide	
ISOTYPE	IgG	
CLONE #	BLR057F	
ORIGIN	USA	
PRODUCTION PROCEDURES	Recombinant antibody was purified from cell culture supernatant.	
	Immunogen was a peptide representing a region between residues 1 and 50 of human Actin Beta using the numbering given in entry NP_001092.1 (Gene ID 60).	
APPLICATIONS	Centrifuge tube to remove product from lid. Optimal working dilutions should be determined experimentally by the investigator. Prepare working dilution immediately before use.	
	Western Blot	1:1000
	Immunohistochemistry	1:100 to 1:500. Epitope retrieval with citrate buffer pH6.0 is recommended for FFPE tissue sections.
	Immunocytochemistry	1:100 to 1:500. Epitope retrieval with citrate buffer pH6.0 is recommended for FFPE cell sections.
IHC HUMAN CONTROLS	Breast Carcinoma, Head and Neck Squamous Cell Carcinoma, Lung Carcinoma, Tonsil, C5/MJ Cells, Daudi Cells, HDLM-2 Cells, Raji Cells	
ADDITIONAL INFO	https://www.bethyl.com/product/A700-057 Use the link above to view SDS, a current list of citations, and other product specific information.	

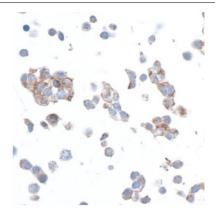
This document certifies that this product has met all of the quality control standards defined by Bethyl Laboratories, Inc. Eric McIntush, PhD | Chief Scientific Officer Date: June 21, 2019

For in vitro laboratory use only. Not for any clinical, therapeutic or diagnostic use in humans or animals. Not for human or animal consumption. This product may not be resold or modified for resale without the prior written approval of Bethyl Laboratories, Inc. The information provided in this data sheet is believed to be correct but does not purport to be all-inclusive and is intended to be used as a guide. Bethyl Laboratories, Inc. shall not be liable or responsible in any way for use of either this information or the material supplied. Disposal of hazardous material may be subject to federal, state or local laws or regulations.

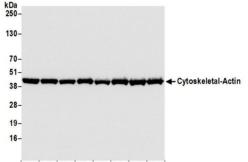
Cytoskeletal Actin Recombinant Monoclonal Antibody [BLR057F] A700-057



Detection of human Cytoskeletal Actin by immunohistochemistry. *Sample:* FFPE section of human ovarian carcinoma. *Antibody:* Rabbit anti-Cytoskeletal Actin recombinant monoclonal antibody [BLR057F] (A700-057 lot 1) used at 1:400. *Secondary:* HRPconjugated goat anti-rabbit IgG (A120-501P). *Substrate:* DAB.



Detection of human Cytoskeletal Actin by immunocytochemistry. *Sample:* FFPE section of HeLa cells. *Antibody:* Rabbit anti-Cytoskeletal Actin recombinant monoclonal antibody [BLR057F] (A700-057 lot 1) used at 1:200. *Secondary:* HRP-conjugated goat anti-rabbit IgG (A120-501P). *Substrate:* DAB.



U2OS A-549 K-562 HeLa 293T Jurkat TCMK1 NIH3T3

Detection of human and mouse Cytoskeletal Actin by western blot. *Samples:* Whole cell lysate (50 µg) from U2OS, A-549, K-562, HeLa, HEK293T, Jurkat, TCMK-1, and NIH 3T3 cells prepared using NETN lysis buffer. *Antibody:* Rabbit anti-Cytoskeletal Actin recombinant monoclonal antibody [BLR057F] (A700-057 lot 1) used at 1:1000. *Secondary:* HRP-conjugated goat anti-rabbit IgG (A120-101P). Chemiluminescence with an exposure time of 1 second.

Bethyl Laboratories, Inc. • 25043 West FM 1097 • Montgomery, TX 77356 • 800.338.9579 • 936.597.6111 • 866.597.6105 (FAX) • www.bethyl.com • technical@bethyl.com

For in vitro laboratory use only. Not for any clinical, therapeutic or diagnostic use in humans or animals. Not for human or animal consumption. This product may not be resold or modified for resale without the prior written approval of Bethyl Laboratories, Inc. The information provided in this data sheet is believed to be correct but does not purport to be all-inclusive and is intended to be used as a guide. Bethyl Laboratories, Inc. shall not be liable or responsible in any way for use of either this information or the material supplied. Disposal of hazardous material may be subject to federal, state or local laws or regulations.